SHEFFIELD PAKSTAN **EOMMINI** KNOWLEDGE COMMUNITY PROFILES

Updated: Aug 2015 Checked: Nov 2017



in Sheffield



Proportion of population who are Pakistani



Pakistani households in Sheffield



Source: Census 2011

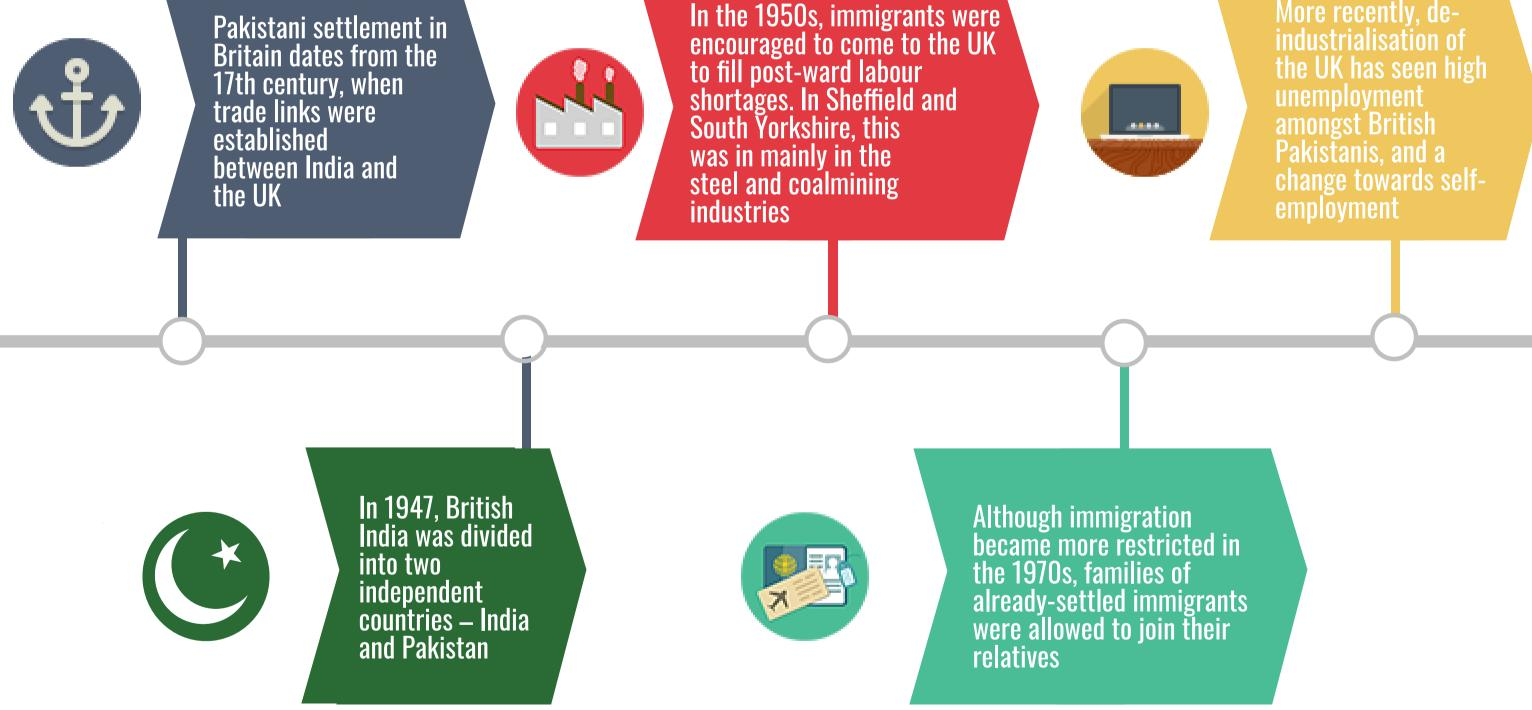


1600s





Britain dates from the 17th century, when trade links were established between India and



2000s



More recently, de-

Source: Runnymede 2012

SOUTH ASIA

14,839 Sheffield residents were born in Southern Asian countries, Pakistan representing the largest nationality, ahead of India (3,990), Bangladesh (1,403) and Sri Lanka (386). The remaining 357 residents were born in other South Asian countries.

Source: Census 2011

This profile is part of a series of profiles about different communities in Sheffield: www.sheffield.gov.uk

Produced by Performance and Research Team, Sheffield City Council



Pakistani Residents living in Sheffield

DEMOGRAPHICS

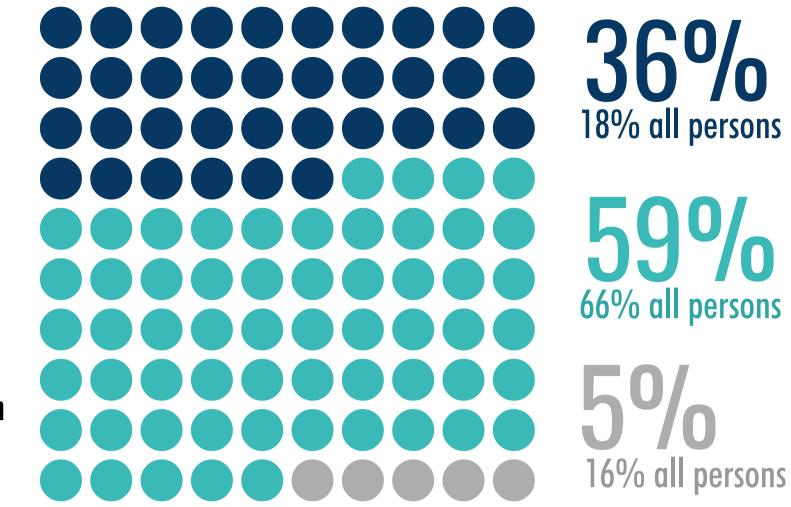
4.0%

21,990

Proportion of all residents who are Pakistani

39%

Growth since 2001, proportional growth by 1 percentage point

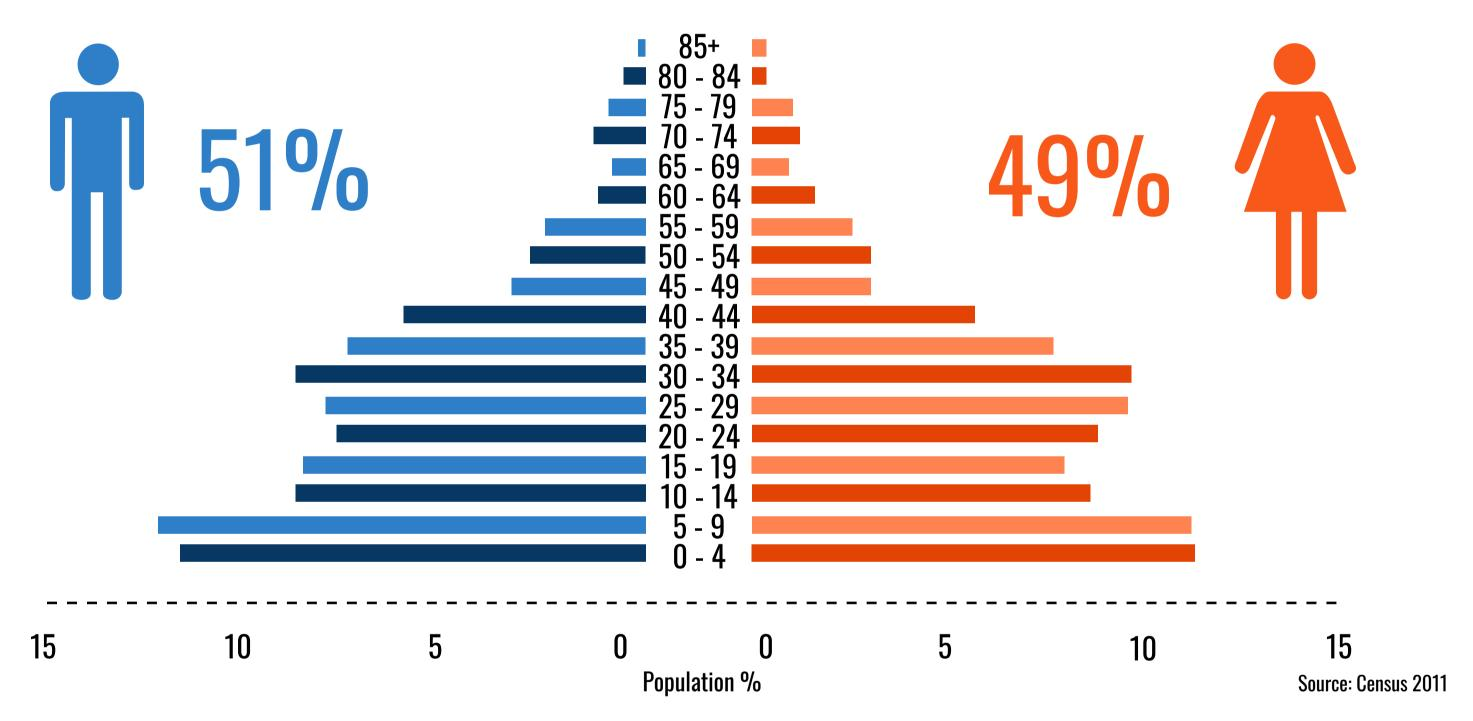


36% all persons 50% Working

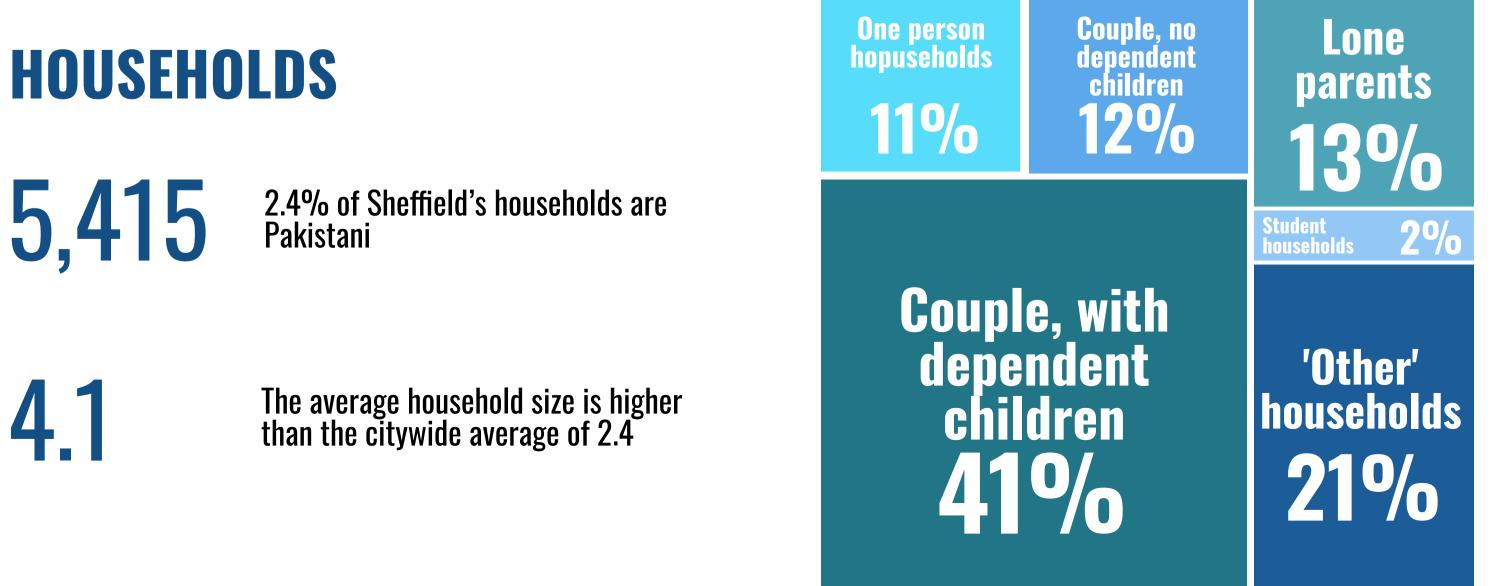
vorking age

65 and over

Source: Census 2011



Nationally, Sheffield's Pakistani community ranks as the 13th largest, on a par with Rochdale and Blackburn with Darwen. Sheffield has the 4th largest Core City Pakistani population.



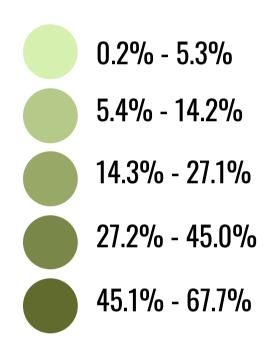
WHERE DOES THE COMMUNITY LIVE? **Pakistani Population in Sheffield** 28% Source: Census 2011

6,234 Pakistani people live in the Burngreave ward, more than a quarter of the whole community and 24% of the ward's total population

23%

Additionally, Darnall ward is home to nearly a quarter of the community, with the Pakistani population making up 25% of all residents of the ward.





Poverty and Deprivation 466 60 100

Top 5 Pakistani ward populations*: Darnall: 5,152 (25%) Burngreave: 6,234 (24%) Nether Edge & Sharrow: 3,594 (16%) Firth Park: 1,182 (5%) 5 Manor Castle: 791 (4%) 5 Source: Census 2011 * percentage represents community population as a proportion of the total ward populatoion

© Crown copyright and database rights 2017 Ordnance Survey 100018816



RELIGION

LANGUAGE AND NATIONALITY

LANGUAGE

In Sheffield, there are 4,222 people who speak Urdu as their main language, and 2,743 who speak Punjabi as their main language. There are around six main languages spoken in Pakistan. The Census identifies people who speak a main language other than English, but can only do this for two of these languages. Additionally, it is not able to identify the proportion of these speakers who are Pakistani.

Urdu was the 5th most requested language from Sheffield Council's Translation and Interpretation service in 2013/14. Punjabi was 8th.

Punjabi is also the main language of 2,123 pupils in Sheffield schools, the 2nd most common main language, other than English. Urdu is the 3rd most common language, spoken by 2,099 pupils. SCC Children's Services 2015

NATIONAL IDENTITY

More than eight out of ten people in the Pakistani community identify themselves as British or English 85% only

Nearly two thirds of the Pakistani community in **61%** Sheffield were born in the UK

Other UK identity 2% Other identity only 12% British /




Source: SCC Customer Services 2015

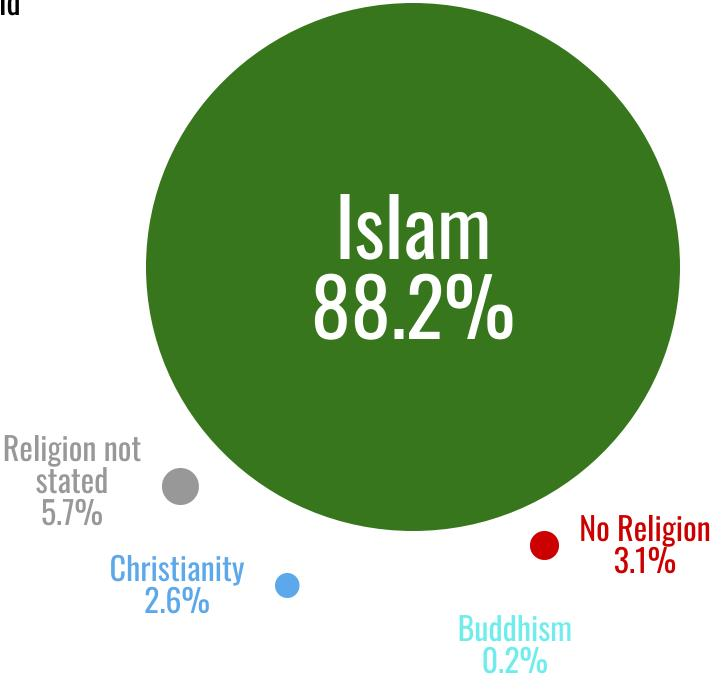


CALENDAR

A list of equality awareness events are available on the Sheffield **City Council website:**

www.sheffield.gov.uk/content/sheffield/home/your-city-council/equality-events.html






English only

85%

LABOUR MARKET

ECONOMIC ACTIVI 2.8% of economically active people in Sheffield, 7,606 in total, are Pakistani

Males



Economically Active 72%

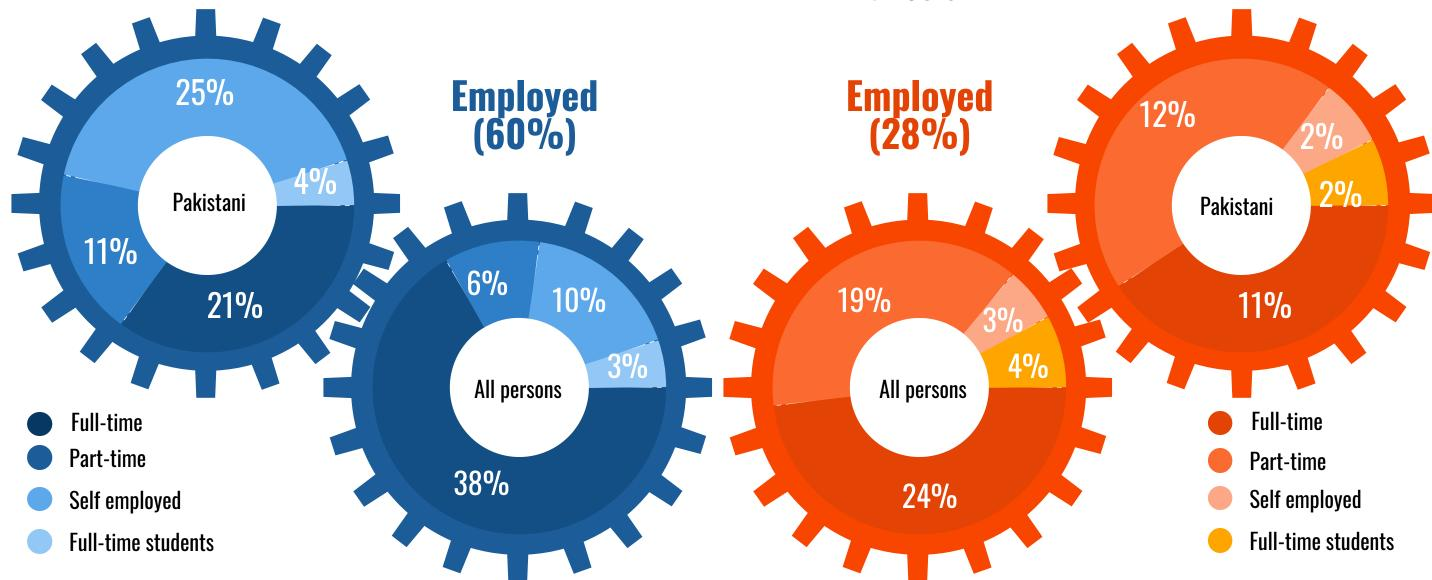
Economically Inactive

65% citywide

35% citywide

Economically Inactive (28%)

- 6% Retired
- 12% Full-time students
- 2% Looking after the home or family
- 4% Long-term sick or disabled
- 4% Other



Females



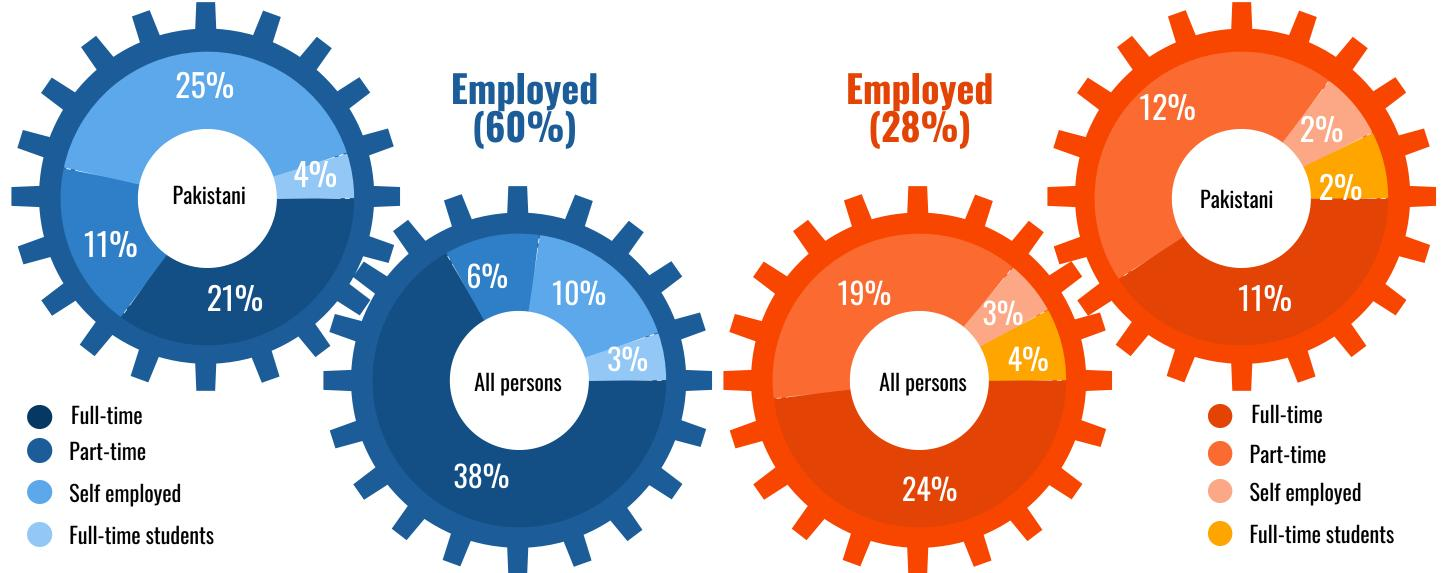
Economically Inactive

35% citywide

65% citywide

Economically Inactive (64%)

- 6% Retired
- 12% Full-time students
- 30% Looking after the home or family
- 6% Long-term sick or disabled
- 11% Other



11% of Pakistani males are unemployed compared with 7% citywide

21% of 16-24 year old males are unemployed compared with 14% citywide

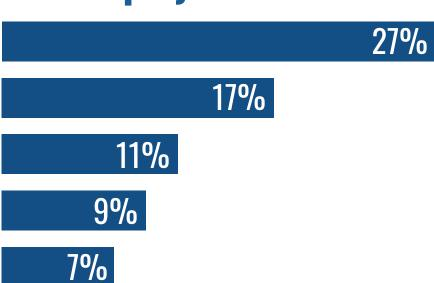
INDUSTRY

Top 5 Industries of Employment

Transport and storage Wholesale and retail trade; repair of motor vehicles and motor cycles Accomodation and food services activities

Manufacturing

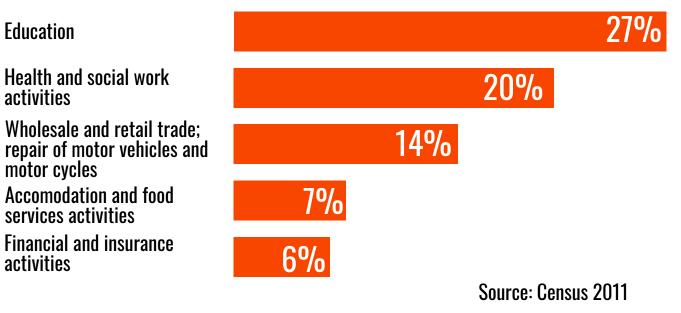
Health and social work activities



8% of Pakistani females are unemployed, compared with 4% citywide

15% of 16-24 year old females are unemployed compared with 14% citywide

Top 5 Industries of Employment



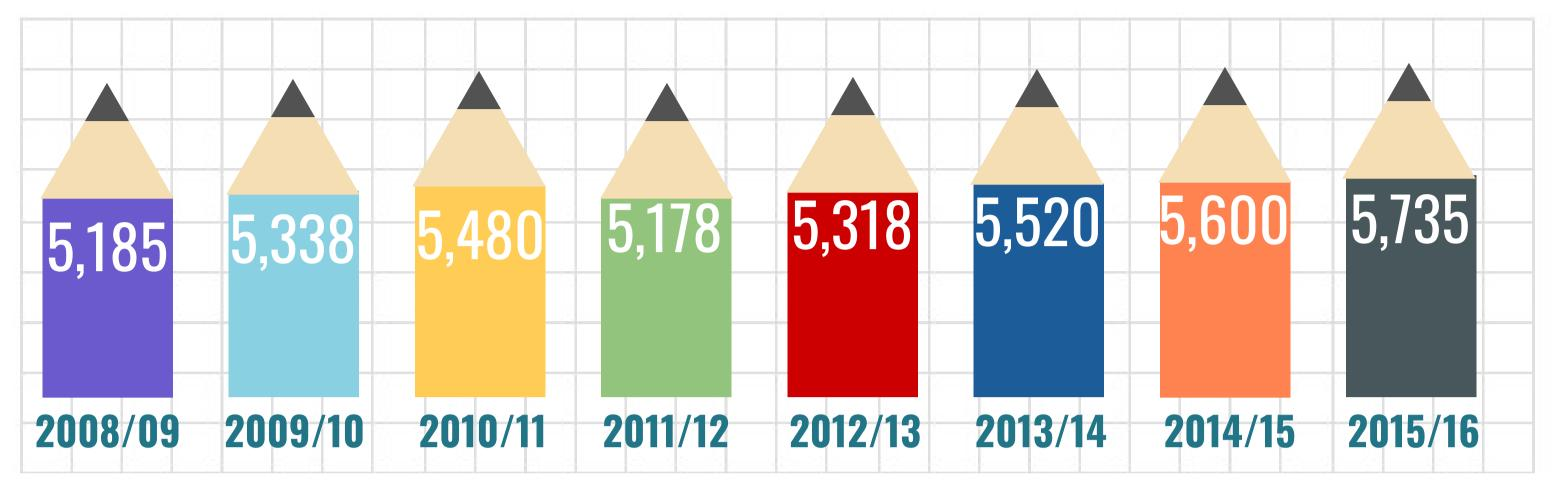
0.7% of Sheffield City Council's workforce are Pakistani

Source: SCC 2015



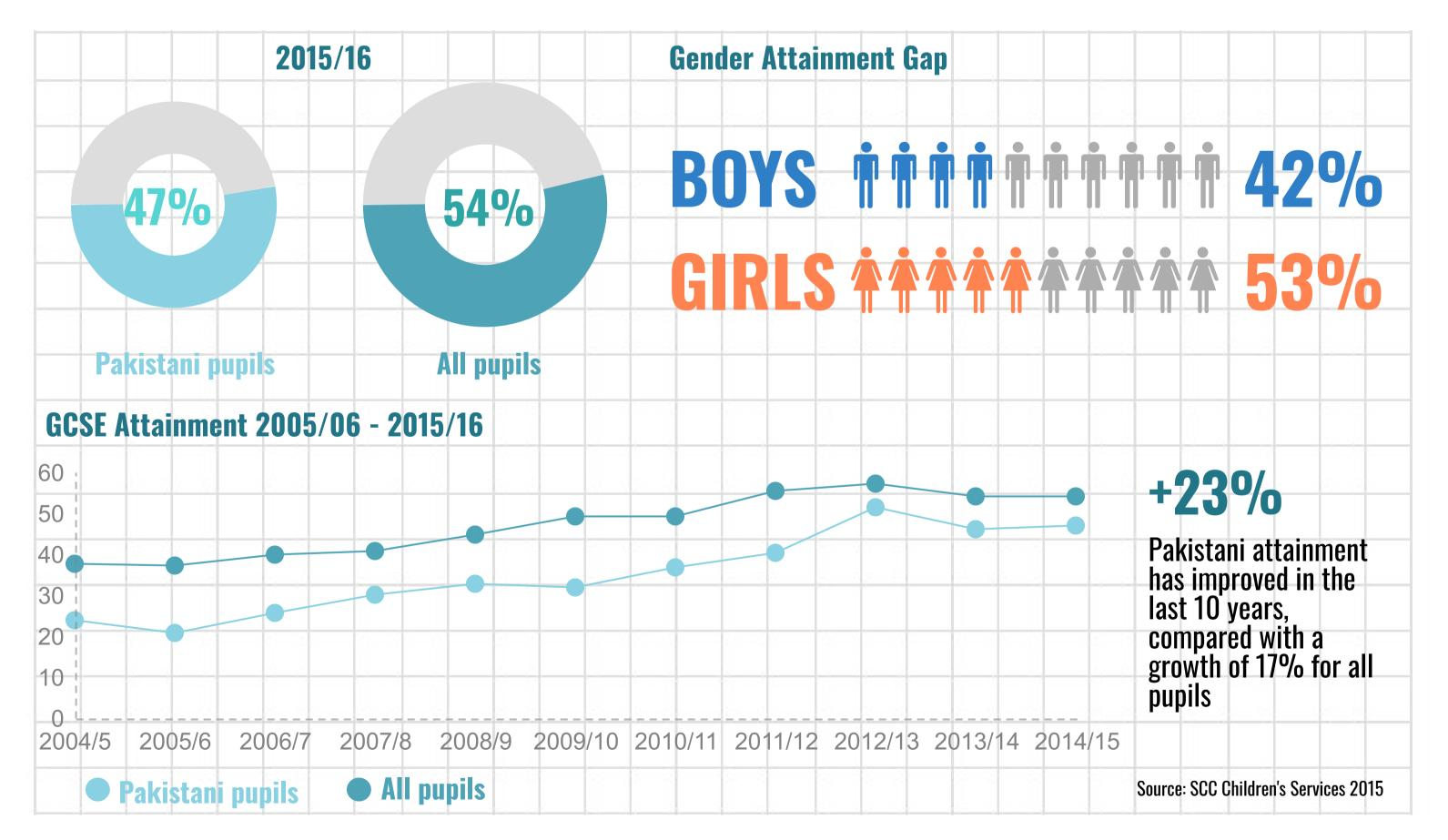
5,735 The number of Pakistani pupils (years 0-14). This figure has increased by 11% in the last 8 years.

NUMBER OF PUPILS

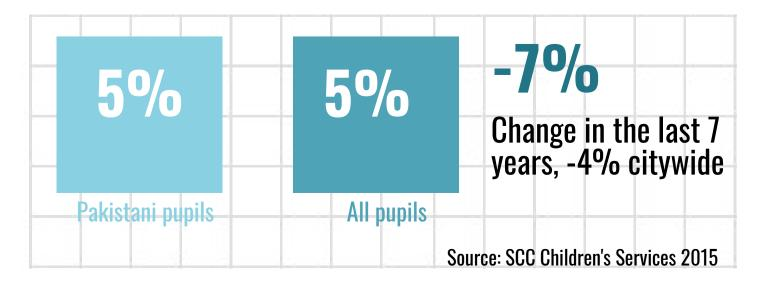


GCSE ATTAINMENT

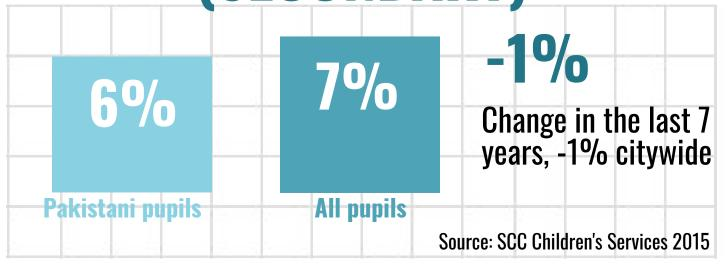
Proportion of pupils achieving 5 or more GCSEs at A^* - C including maths and English



PERSISTENT ABSENCES



FIXED TERM EXCLUSIONS (SECONDARY)



-POST-16 EDUCATION The proportion of Pakistani 16 to 18 year olds not in education, employment

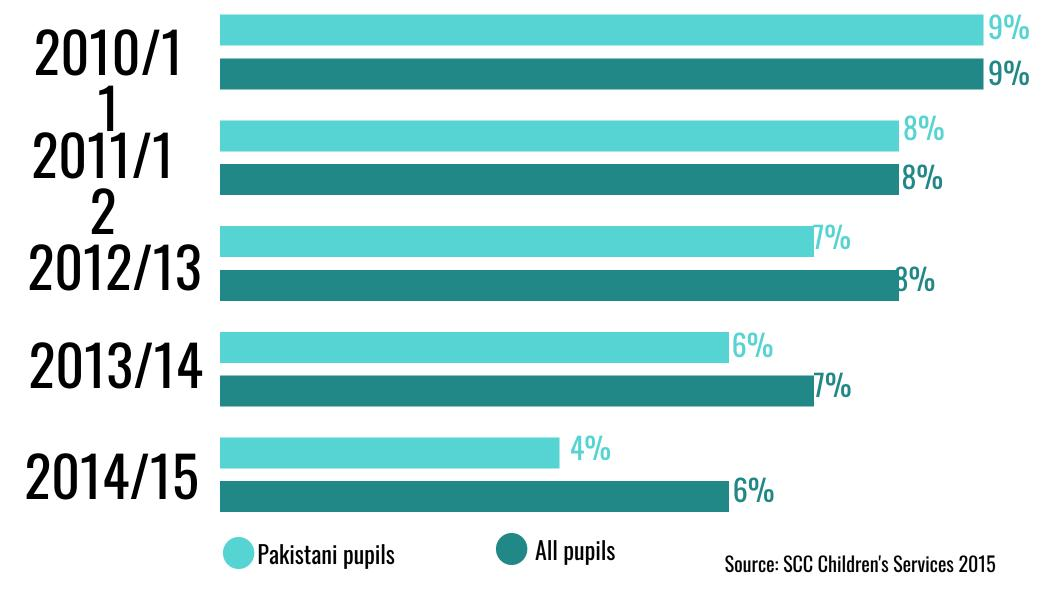
or training (NEET)

32%

The proportion of Pakistani adults with no formal qualifications, above the citywide average of 24%

18%

Nearly a fifth of Pakistani adults are qualified at level 4 and above, (including Higher Education Certificates and professional diplomas), compared with a quarter in Sheffield as a whole



Source: 2011 Census

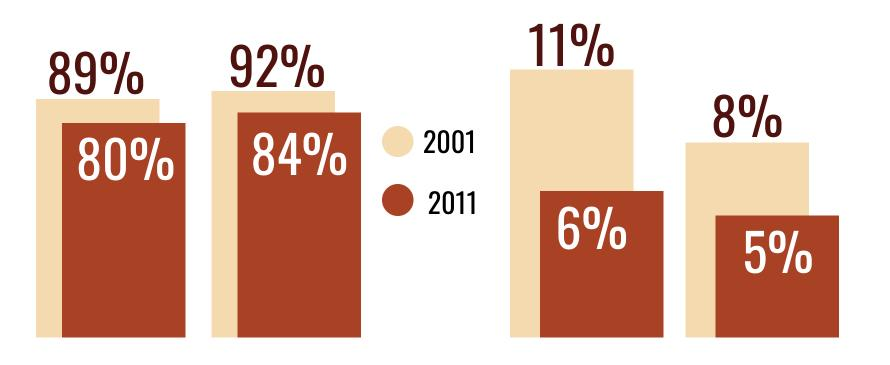


GENERAL HEALTH

Very good, good or fairly good health Bad or very bad health








Source: 2011 Census

9% 1,949 Pakistani people (9%) provide unpaid care, compared with 10% citywide.

Source: 2011 Census

HEALTH CONDITIONS



ANGINA OR HEART ATTACK

Nationally, the prevalence of heart attacks was amongst its highest in Pakistani men (19%) and women (7%)

IHD OR STOKE

The highest prevalence of IHD or stroke occurred amongst Pakistani men (41%)

DIABETES

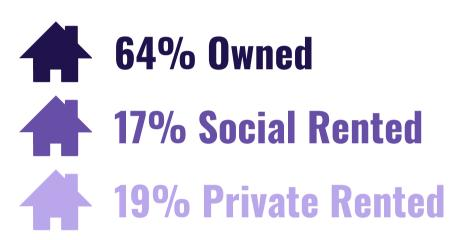
The prevalence of diabetes is much higher for Pakistani women, aged 55+, than it is for men in that age group.



TENURE

Pakistani





OVERCROWDING

All persons





59% Owned

25% Social Rented



16% Private Rented

20% of Pakistani households have at least one fewer bedrooms than they require compared with 10% citywide. This is based on the Office of National Statistic's occupancy rating.

Source: 2011 Census

COMMUNITY ACTIVITY

A list of organisations, including contact details, is available from the **Sheffield Directory** website.

Sheffield Directory is managed by Sheffield City Council. Whilst every effort is made to ensure accuracy, Sheffield City Council cannot accept responsibility for, any errors or omissions. Please note that the inclusion of any group in this report does not mean they have been vetted or recommended by Sheffield City Council.

SOURCES

Census 2001 – 2011, Office of National Statistics **DCLG 2015**, Indices of Deprivation **NHS 2004**, Health Survey for England 2004: The Health of Minority Ethnic Groups **Runnymede 2012**, Sheffield Migration Stories