# NOWLEDGE **PROFILES**

# CHINESE COMMUNITY

Updated: Aug 2015 Checked: Nov 2017

7,398

Chinese residents in Sheffield

Proportion of population who are Chinese

2,085 3.5

Chinese households in Sheffield

**Average Chinese** household size

Source: Census 2011

TIMELINE





During the 1950s and 1960s in response to the rise in popularity of Chinese cuisine in the UK man Chinese immigrants came to the UK and Sheffield to work in the catering industry

1800s

1900s

2000s



The Chinese community in Sheffield has its origins in Hong Kong, rather than mainland China. The passing of control over Hong Kong to the Chinese government has made it more difficult to emigrate from that region



In recent years, the community has grown significantly due to the large numbers of Chinese overseas students moving to Sheffield to study at the city's two universities

Source: Runnymede 2012

3,668

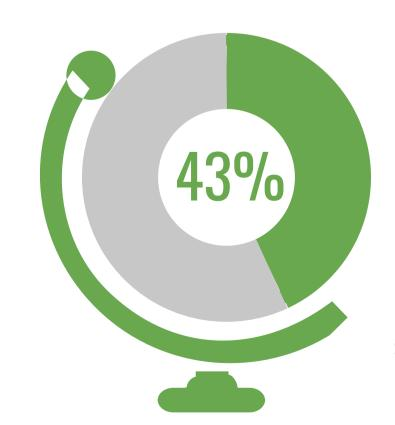
The number of Chinese students in Sheffield has increased by around 148% in the last five years

Source: HESA 2015

£120m

Oxford Economics calculate that overseas students make a significant net contribution to Sheffield's GDP

Source: Oxford Economics 2015



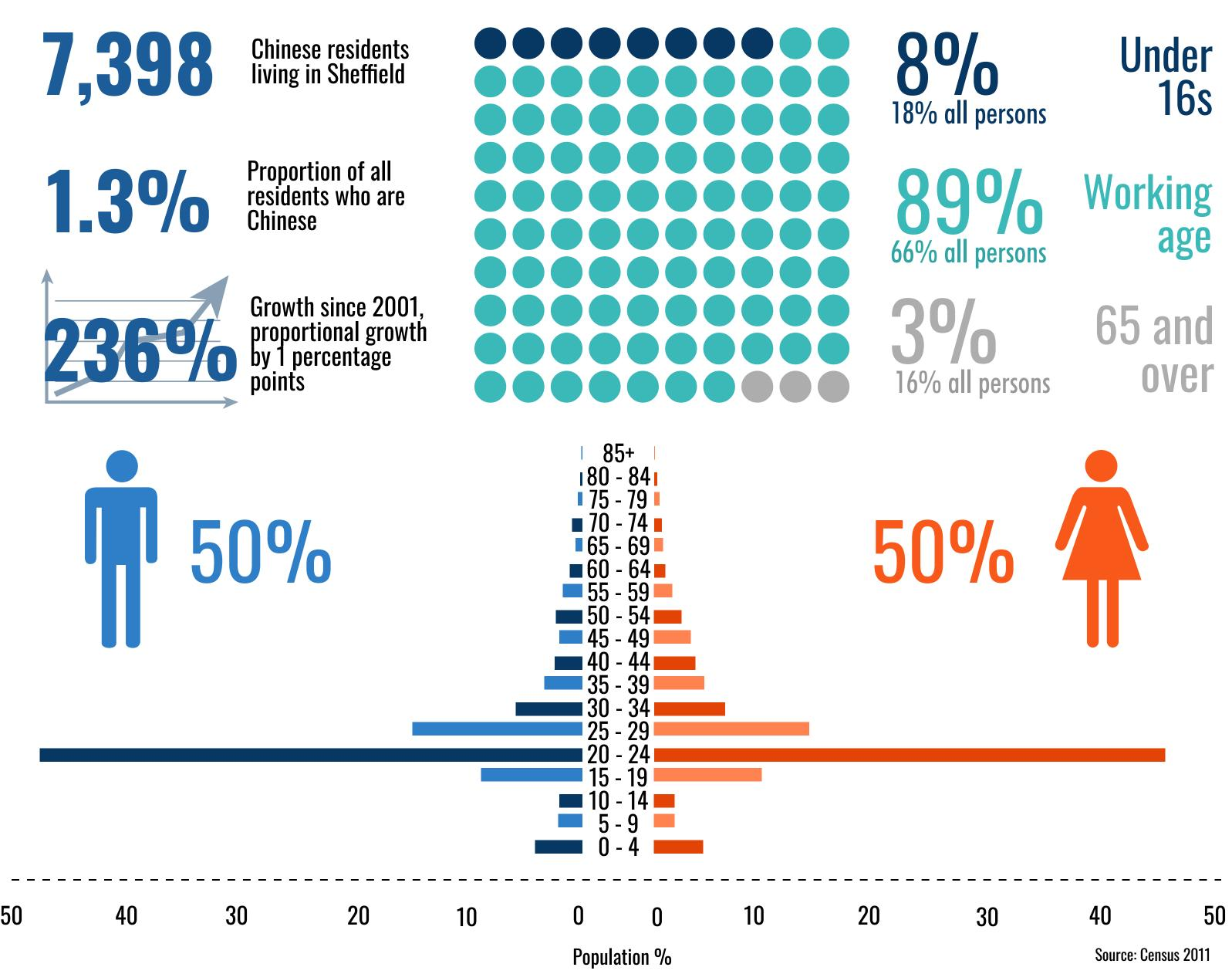
Nearly half of all overseas students in Sheffield are estimated to be of Chinese descent

Source: Oxford Economics 2015

This profile is part of a series of profiles about different communities in Sheffield: www.sheffield.gov.uk







Nationally, Sheffield's Chinese community ranks as the 7th largest, on par with Liverpool and Camden. Sheffield has the 4th largest Core City Chinese population.

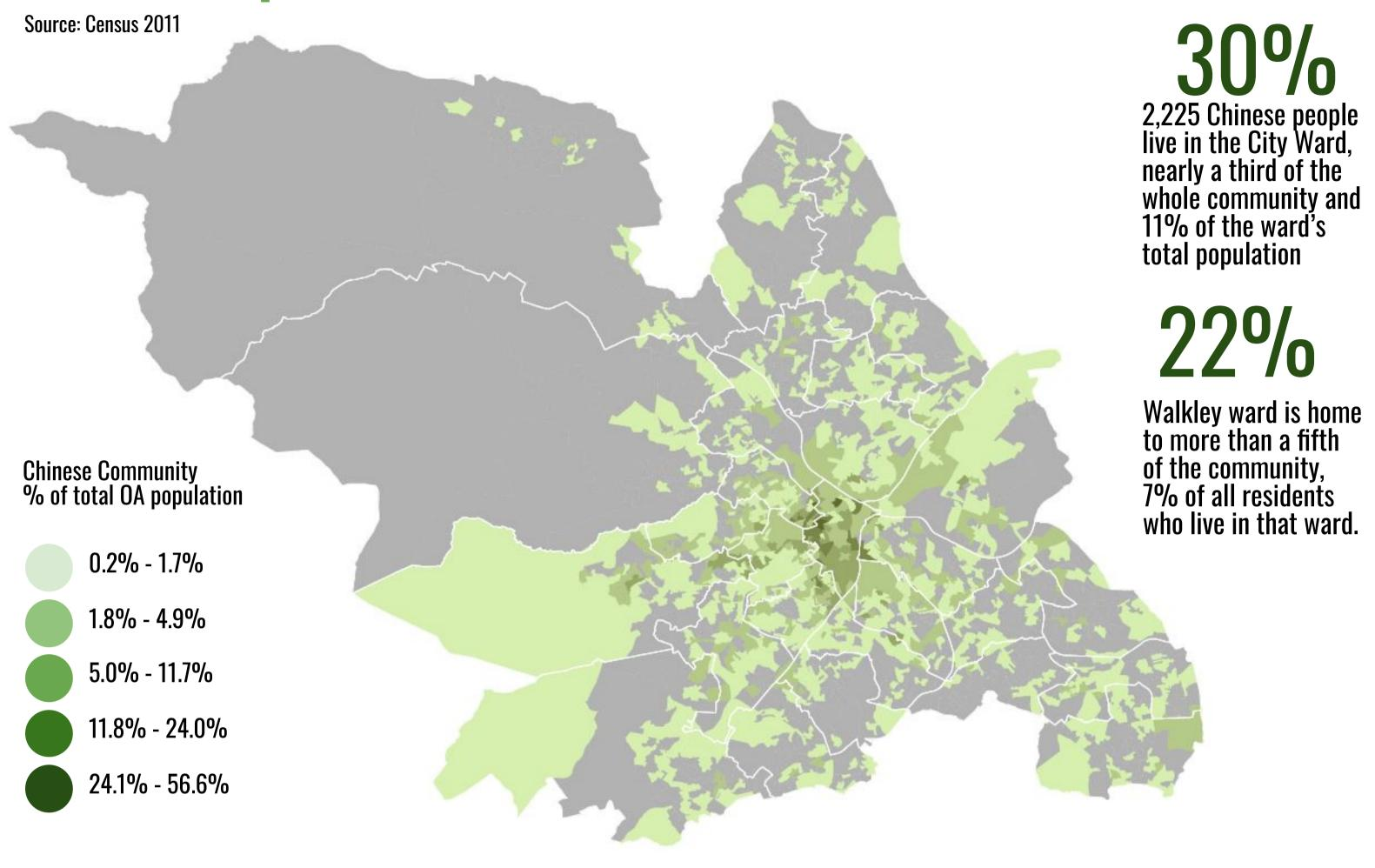
#### **CHINESE HOUSEHOLDS**

2,085 2.4% of Sheffield's households are Chinese

The average household size is higher than the citywide average of 2.4

## WHERE DOES THE COMMUNITY LIVE?

**Chinese Population in Sheffield** 



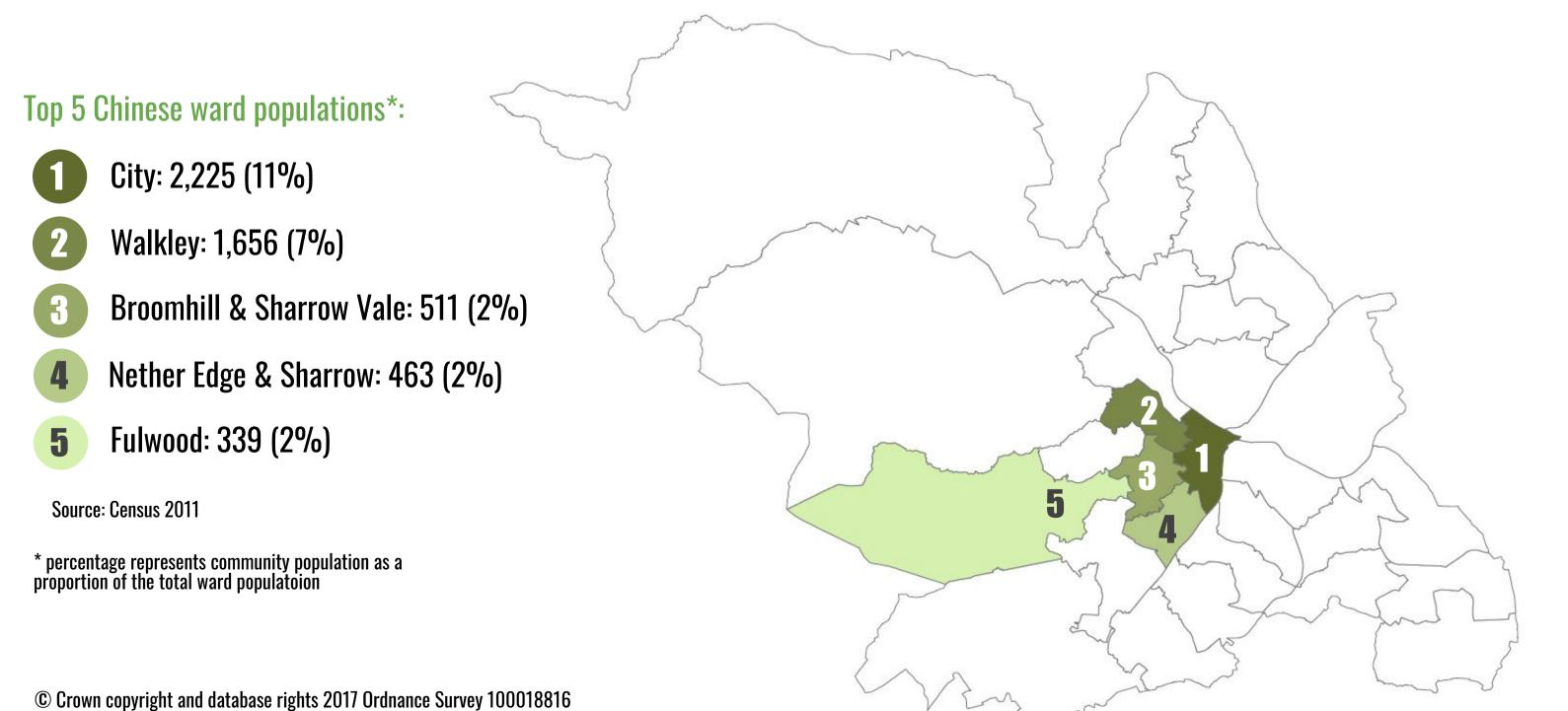
© Crown copyright and database rights 2017 Ordnance Survey 100018816

13%

### **Poverty and Deprivation**

Just over one in ten Chinese people in Sheffield live in areas that are amongst the 10% most deprived in the country. This is below the citywide average of 21%.

Source: DCLG 2015



#### **LANGUAGE**

In Sheffield, there are 609 people who speak Mandarin as a main language. There are a further 503 who speak Cantonese and 4,439 who speak what the Census categorises as "all other Chinese languages"

Mandarin was the 9th most requested language for interpretation and 10th for translations, from Sheffield City Council in 2013/14, with 244 and 11 requests, respectively. Cantonese was the 34th most requested interpretation (24 requests) and the 20th most requested translation (5 requests)

#### **NATIONAL IDENTITY**

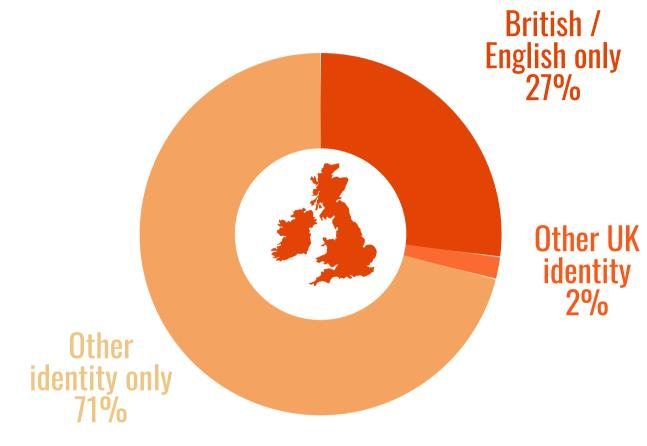
27%

Less than a fifth of the Chinese community in Sheffield identify themselves as British or English only

16%

Less than a fifth of the Chinese community in Sheffield were born In the UK

Source: Census 2011




Source: Census 2011

# -CULTURE AND RELIGION

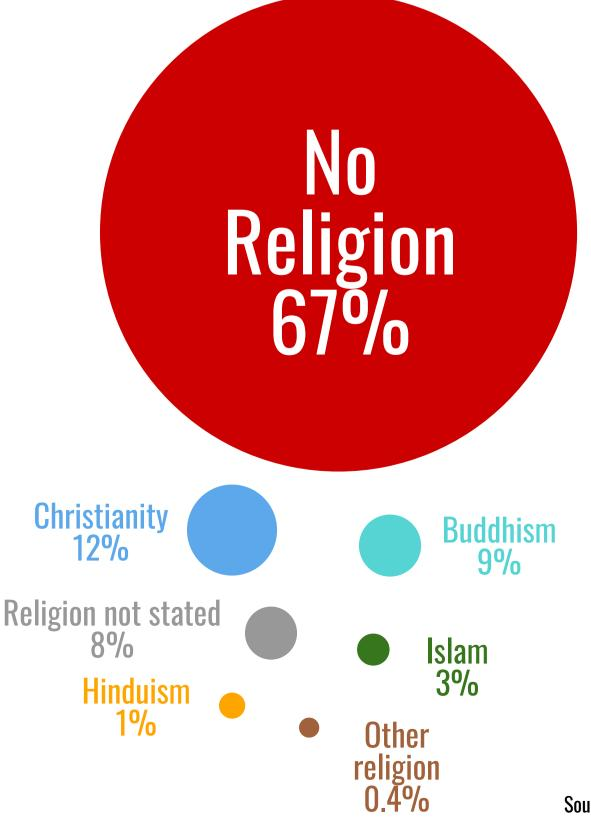
#### **CALENDAR**

A list of equality awareness events are available on the Sheffield City Council website:

www.sheffield.gov.uk/content/sheffield/home/your-city-council/equality-events.html



#### RELIGION



Source: Census 2011

# CHABOUR MARKET

#### **ECONOMIC ACTIVITY**

0.4% of economically active people in Sheffield,

2,027 in total, are Chinese



29%

Economically Active

Economically 710/0

65% citywide 35% citywide

31%

Economically Active

Economically 69%

65% citywide

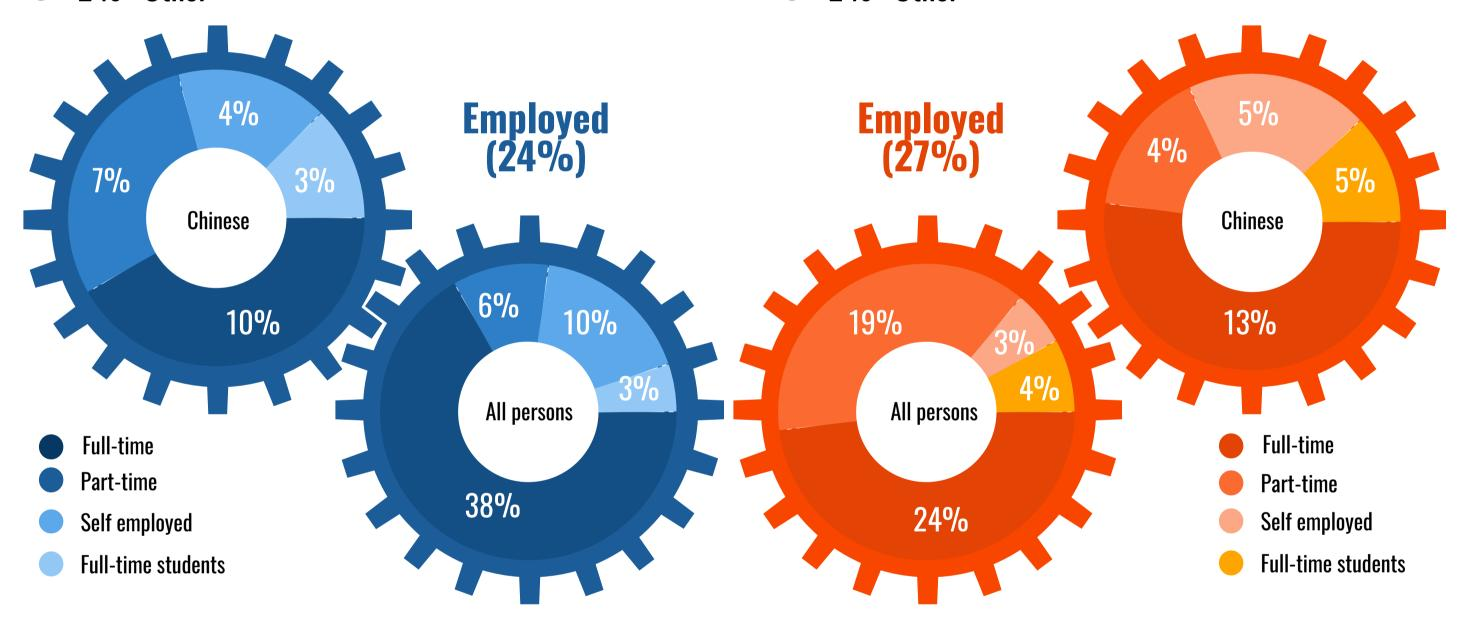
35% citywide

#### **Economically Inactive (71%)**

- 3% Retired
- 60% Full-time students
- 4% Looking after the home or family
- 1% Long-term sick or disabled
- 2% Other

#### **Economically Inactive (69%)**

- 3% Retired
- 64% Full-time students
- 0% Looking after the home or family
- 0% Long-term sick or disabled
- 2% Other



5% of Chinese males are unemployed compared with 7% citywide

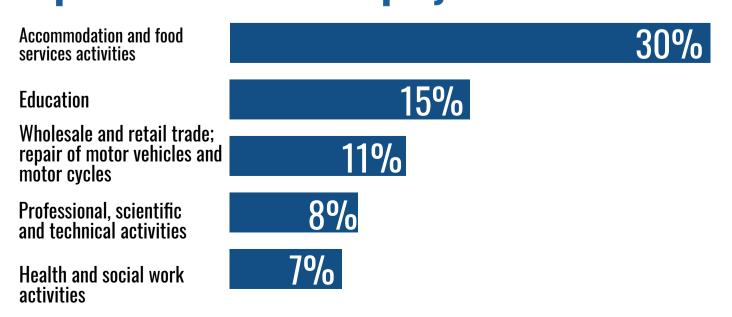
5% of 16-24 year old males are unemployed compared with 14% citywide

4% of Chinese females are unemployed, compareed with 4% citywide

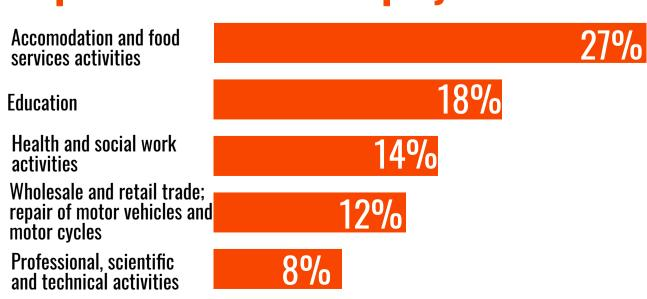
of 16-24 year old females are unemployed compared with 11% citywide

#### **INDUSTRY**

#### **Top 5 Industries of Employment**



#### **Top 5 Industries of Employment**



Source: Census 2011

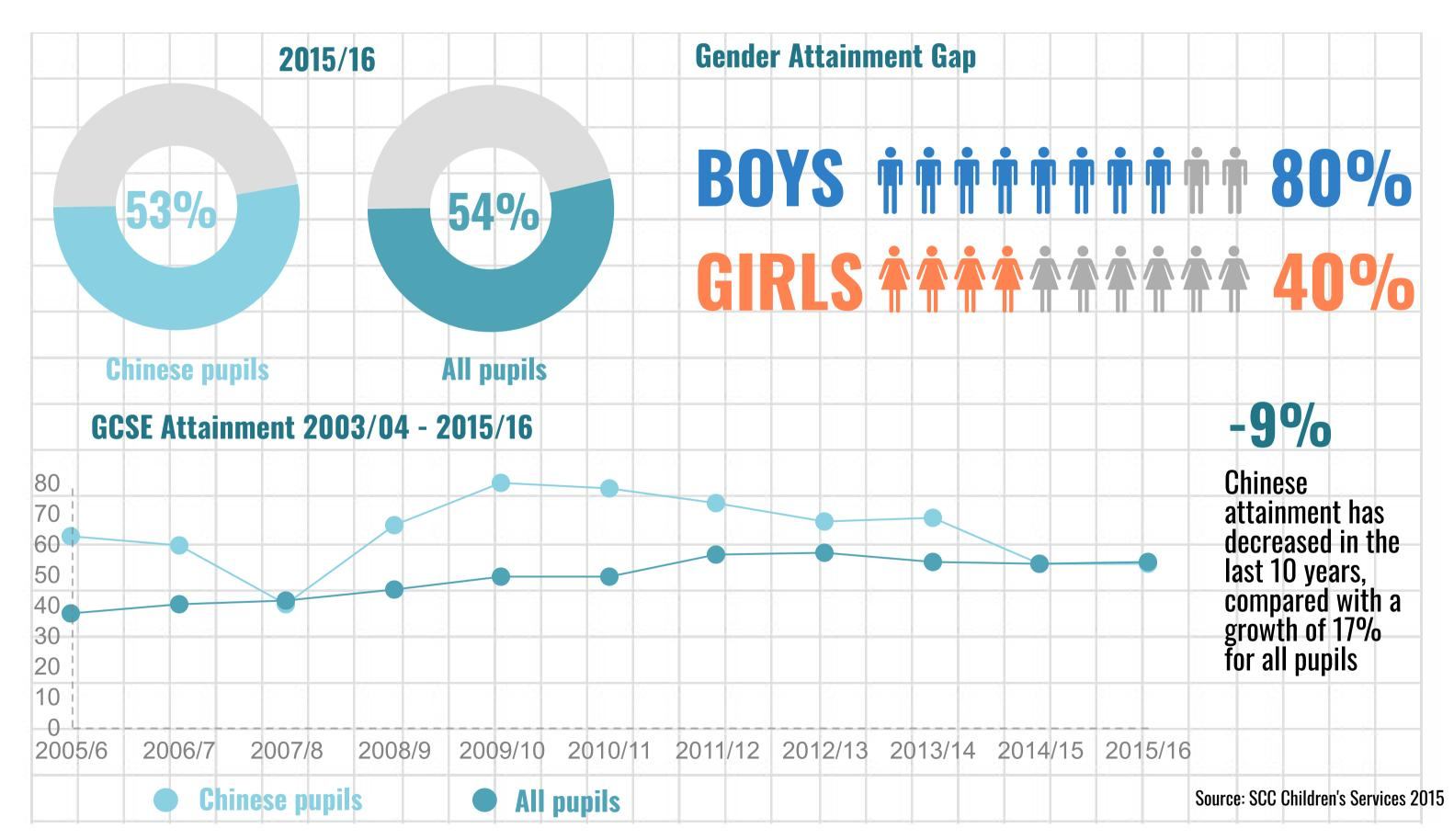
**366** The number of Chinese pupils (years 0-14). This figure has grown by 33% in the last 8 years.

#### NUMBER OF PUPILS



Source: SCC 2015

#### GCSE ATTAINMENT Proportion of pupils achieving 5 or more GCSEs at A\* - C including maths and English



### PERSISTENT ABSENSES

# FIXED TERM EXCLUSIONS (SECONDARY)



10%

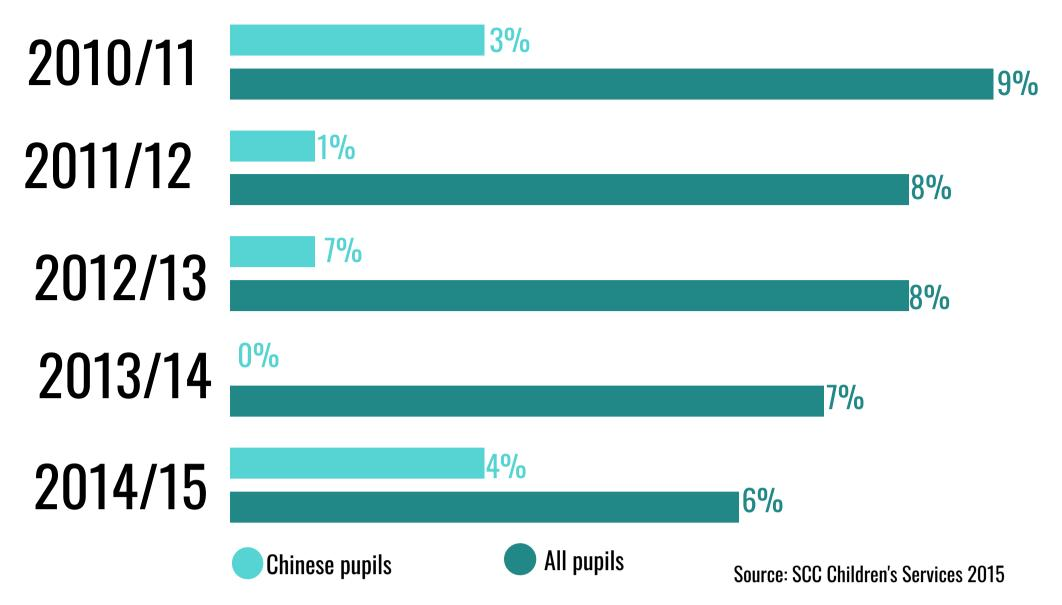
The proportion of Chinese adults with no formal qualifications is below the citywide average of 24%

40%

The proportion of Chinese adults qualified at level 4 and above, (including Higher Education Certificates and professional diplomas) compared with a quarter in Sheffield as a whole


Source: 2011 Census

The proportion of Chinese 16 to 18 year olds not in education, employment or training (NEET)

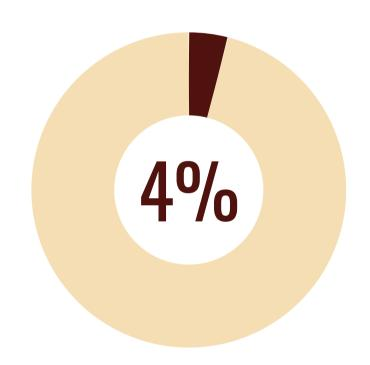


## HEALTH AND WELLBEING

#### **General Health in the Chinese Community**



#### **Unpaid Carers**




Chinese people providing unpaid care, compared with 10% citywide.

Source: 2011 Census

#### **ARTHRITIS**

As the first generations of Chinese immigrants approach old age, long working hours in the catering industry appear to be taking their toll, particularly in the knee joints.



#### **HEPATITIS B**

Highly prevalent in China, Hong Kong and Malaysia, where up to 50% have been exposed to the virus.



#### **MENTAL HEALTH**

Mental Illness – There is a stigma around mental health in the UK Chinese community. Mental illness poses greater difficulties for those who have language barriers, cultural differences, and differing concepts of mental illness.



#### **TENURE**

#### Chinese









#### **All persons**









#### OVERCROWDING

14% of Chinese households have at least one less bedroom than they require compared with 5% citywide. This is based on the Office of National Statistic's occupancy rating.

Source: 2011 Census

#### **COMMUNITY ACTIVITY**

A list of organisations, including contact details, is available from the

**Sheffield Directory** website.

Sheffield Directory is managed by Sheffield City Council. Whilst every effort is made to ensure accuracy, Sheffield City Council cannot accept responsibility for, any errors or omissions. Please note that the inclusion of any group in this report does not mean they have been vetted or recommended by Sheffield City Council.

#### **SOURCES**

Census 2001 – 2011, Office of National Statistics DCLG 2015, Indices of Deprivation HESA 2015, Students by ethnicity statistics NHS 2004, Health Survey for England Oxford Economics 2015, Economic Impact Runnymede (2012) Sheffield Migration Stories